## 2010-2011 GMT Reports for District (or Undistricted) District B 1

-20 -40

-60

-80

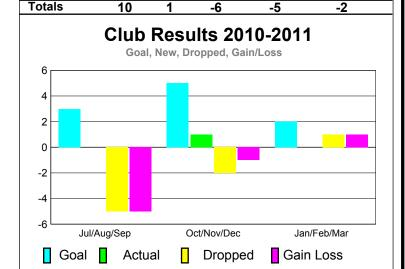
-100

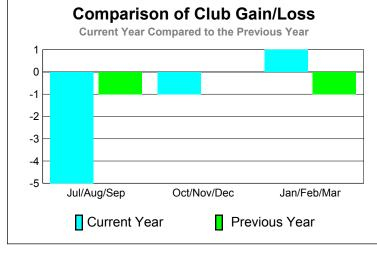
Jul/Aug/Sep

Current Year

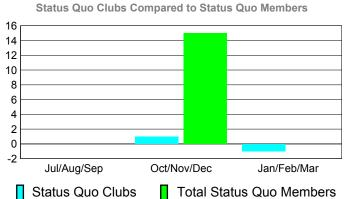


		<u>Club</u> <b>201</b>		<u>Clubs</u> 2009-2010	
Month	New Club Goal	Actual New <u>Clubs</u>	Actual Dropped <u>Clubs</u>	Gain/ Loss of <u>Clubs</u>	Gain/ Loss of <u>Clubs</u>
Jul/Aug/Sep	3	0	-5	-5	-1
Oct/Nov/Dec	5	1	-2	-1	0
Jan/Feb/Mar	2	0	1	1	-1
Totals	10	1	-6	-5	-2

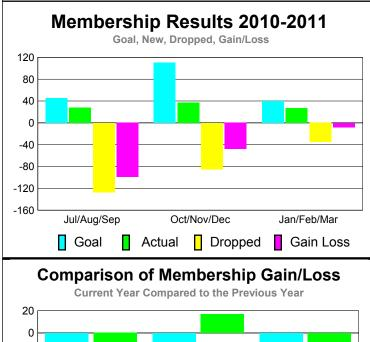




## YTD Status Quo Clubs 2010-2011



<u> MEMBERSHIP</u>								
	<u>N</u>	<b>Member</b>	<u>Membership</u>					
		201	2009-2010					
	Net	Actual	Actual	Gain/	Gain/			
	Memb	New	Dropped	Loss of	Loss of			
Month	Goal	Memb	<u>Memb</u>	Memb	Memb			
Jul/Aug/Sep	45	28	-127	-99	-18			
Oct/Nov/Dec	110	37	-85	-48	17			
Jan/Feb/Mar	40	27	-35	-8	-47			
Totals	195	92	-247	-155	-48			



## **Gender Comparison 2010-2011**

Oct/Nov/Dec

Jan/Feb/Mar

Previous Year

